BROWN JORDAN®



Specification Guide: Elements Collection

Revision: 10-2-2023

Table of Contents

Elements: Design Guidelines	4
Door Style and Cabinet Box	5
Powder Coat Guide	6
Side Burner Bases: ELEM OBBxx10/xx20	8
Garage Bases & Multi-Drawer Bases	10
Open Bases & Pass-Through Bases	11
Refrigerator Bases	12
Sink Bases & Trash Bases	13
Grill Cabinets	14
Side Panels	16
Transition & OCS Countertop Support	17



Elements: Design Guidelines

Return to Table of Contents

Base Cabinet part number nomenclature; example:						
ELEM OBF1801-RH: 18" Full Height Door Cabinet						
ELEM	ОВ	F	18	0	1	-RH
Prefix	Category	Style	Width	Deserver(a)	Destal	Hinge
Prefix	(Base)		Door(s)	Direction		

Cabinet usage for the Brown Jordan Elements line differs from Danver Base Cabinets.

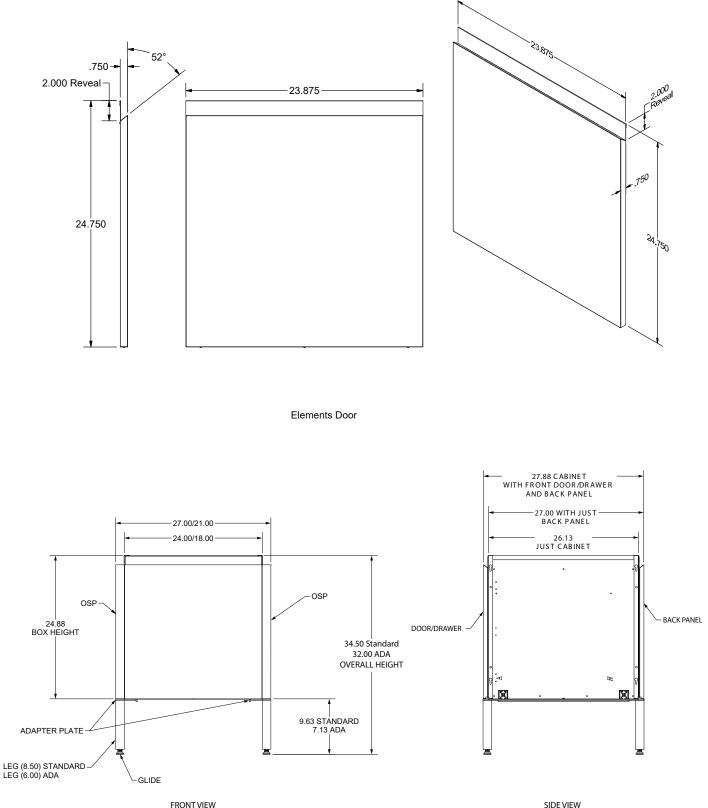
Please follow the guidelines below when quoting an Elements runs:

- 1. All Elements by Tecno Base cabinets and accessories use the prefix: ELEM. This is designed to help you find the specific Elements base needed.
- 2. 66" maximum length of unsupported cabinets. Segments of cabinet runs cannot exceed 66"W without a Transition or ELEM OSP, any combination of Non-Appliance cabinets can be used to add up to 66"W.
- 3. Elements Left & Right Side Panels must be used to end each side of a run. These panels come with a set of 2 legs which attach to the frame. Standard Elements bases do not come with legs attached, these are always provided with ELEM OSP and ELEM TRANSITION parts.
- **4. Undercounter appliances** cannot be used at the END of a run. Grill and Side Burner Bases can be used anywhere.
- **5. Elements Grill base cabinets** must have Transition pieces on either side of the grill. Elements Grill bases are designed to house grills that are 3" smaller than the overall cabinet width. Ex: Alfresco 42" Grill would be housed in an ELEM OGB4520.

Elements - Door Style and Cabinet Box

Return to Table of Contents

All Elements by Tecno Base cabinets have the same door style that is different than other base cabinetry which comes standard with Hampton slab doors. Please reference the specifications below.



FRONT VIEW

Elements - Powder Coat Guide

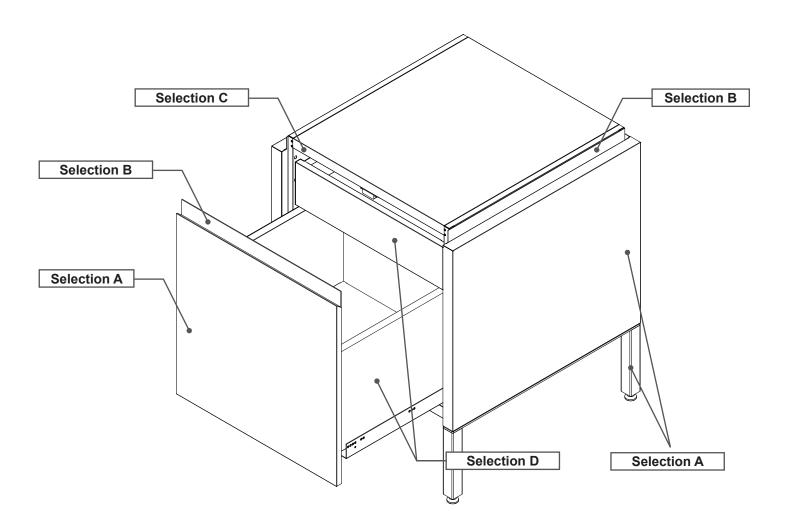
Return to Table of Contents



Please use this guide for selecting powder coat color options when ordering Elements cabinets.

Note: Choosing a color for **Selection A** will result in **Selection B** being painted the same color unless otherwise noted. **Selection C** & **Selection D** are stand alone selections that have to be chosen.

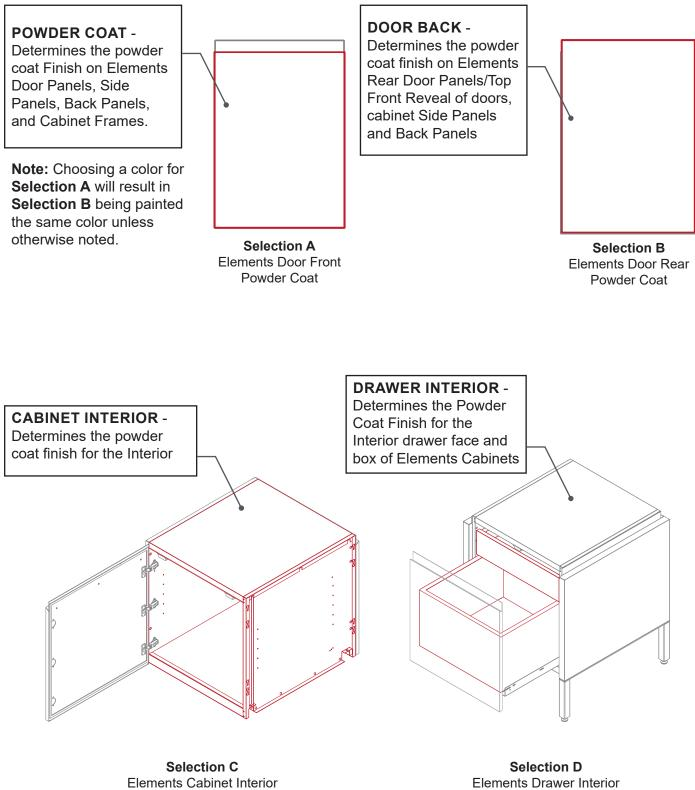
Elements base shown with OSP L-R installed on each side. Elements base cabinets DO NOT come with legs attached. Legs are added via ELEM TRANSITION ELEM OSP L-R.



BROWN JORDAN is a registered trademark of Brown Jordan International, Inc. and is used under license to CT Acquisitions, LLC.

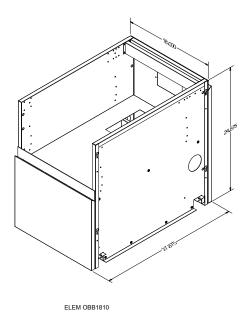
Elements - Powder Coat Guide

Return to Table of Contents



Note: cabinet/drawer interior usually contrasts with the selection made for Door Front (i.e. light color front, darker interior)

Elements - Side Burner Bases: ELEM OBBxx10/xx20

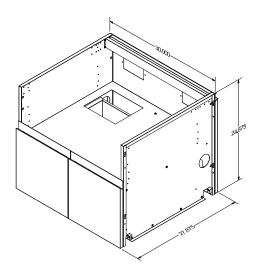


Return to Table of Contents

Product Description

ELEM OBB: ELEMENTS - Side Burner Base, 27.88"D consisting of front, cabinet box, and included back panel. 1 Drawer. 24.88"H cabinet box, 34.5"H standard total height, 32.00"H ADA height.

	SKU
ELEM OBB1510	
ELEM OBB1810	
ELEM OBB2110	
ELEM OBB2410	



Product Description

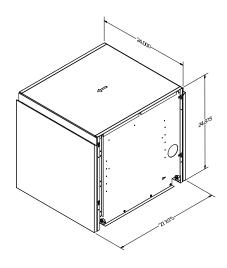
ELEM OBB: ELEMENTS - 30"W Base, 27.88"D consisting of front, cabinet box, and included back panel. 2 Drawers. 24.88"H cabinet box, 34.5"H standard total height, 32.00"H ADA height.

0

ELEM OBB3020

ELEM OBB3020

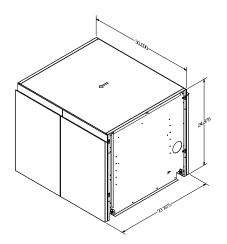
Elements - Full-Height Door Bases: ELEM OBFxx01/xx02



ELEM OBF2401

Return to Table of Contents

Product Description ELEM OBF: ELEMENTS - Full-Height Door Base, 27.88"D consisting of front, cabinet box, and included back panel. 1 Full-Height Door. Includes adjustable full depth shelf. 24.88"H cabinet box, 34.5"H standard total height, 32.00"H ADA height. SKU ELEM OBF1501-LH ELEM OBF1501-RH ELEM OBF1801-RH ELEM OBF2101-LH ELEM OBF2101-LH ELEM OBF2101-RH ELEM OBF2401-LH ELEM OBF2401-LH



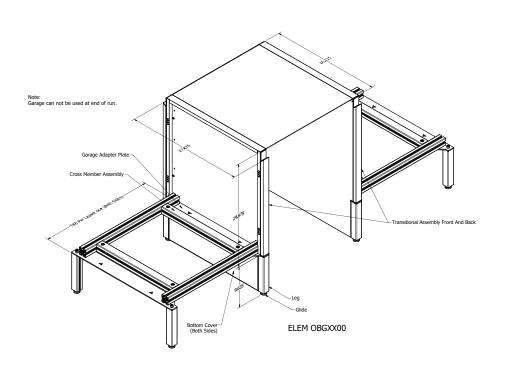
ELEM OBF3002

Product Description

ELEM OBF: ELEMENTS - 2 Full-Height Doors. 27.88"D consisting of front, cabinet box, and included back panel. Includes adjustable full depth shelf. 24.88"H cabinet box, 34.5"H standard total height, 32.00"H ADA height.

SKU
ELEM OBF3002
ELEM OBF3602
ELEM OBF3602

Elements - Garage Bases & Multi-Drawer Bases



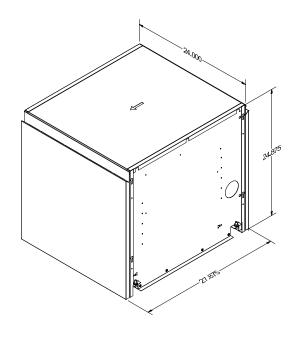
Return to Table of Contents

Product Description

ELEM OBG: ELEMENTS – OBG1500 (18.38"W **with 15.25"W opening**, 27.88"D). OBG2400 (27.41"W **with 24.25"W opening**, 27.88"D) Undercounter Refrigeration Garage/ Storage Area for placement in the middle of a run: Consists of three 34.5"H panels with small leveling feet: left side panel with cutouts for frame, right side panel with cutouts for frame, and a back panel that matches other Elements cabinets.

*Note: Can not be used at the end of a run.

SKU
ELEM OBG1500
ELEM OBG1500 ADA
ELEM OBG2400
ELEM OBG2400 ADA



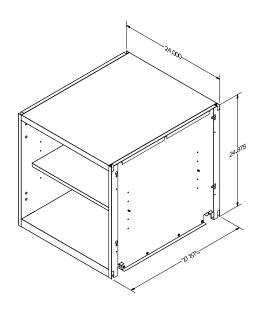
Product Description

ELEM OBM: Multi-Drawer Cabinet Base, 27.88"D consisting of fronts, cabinet box, and included back panel. 2 Drawers: 1 Full-Height Drawer Front attached to bottom drawer, 1 Nested Drawer inside located at top. 24.88"H cabinet box, 34.5"H standard total height.

	SKU
ELEM OBM1520	
ELEM OBM1820	
ELEM OBM2120	
ELEM OBM2420	
ELEM OBM3020	

ELEM OBM2420

Elements - Open Bases & Pass-Through Bases

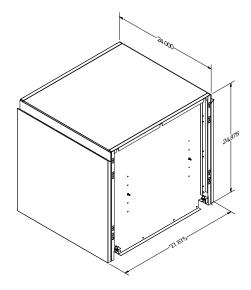


ELEM OBO2400

Return to Table of Contents

Product Description		
ELEM OBO: ELEMENTS Open Base, 27.88"D consisting of a cabinet box open in the front and back (no door or drawer fronts). 24.88"H cabinet box, 34.5"H standard total height, 32.00"H ADA height. Includes adjustable full depth shelf.		
SKU		
ELEM OBO1500		
ELEM OBO1800		
ELEM OBO2100		
ELEM OBO2400		
ELEM OBO3000		

***IMPORTANT NOTES: This cabinet MUST BE POWDER COATED in order to have a finished look and the powder coat charge is built into the cabinet price so it will not show up through the normal QAD logic. You must add a note to this line item stating the standard powder coat color you would like. WOOD GRAIN FINISHES ARE NOT AVAILABLE for these cabinets.



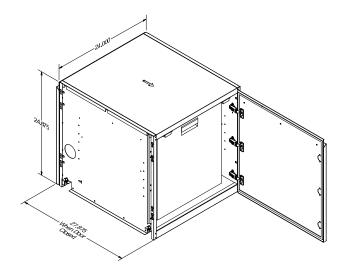
ELEM OBPT2402

Product Descriptio

ELEM OBPT: ELEMENTS Pass-Through Base, 27.88"D consisting of fronts and cabinet box. 2 Full Height Doors (one in front, one in back), Front Door Left-Hinged, Back Door Left-Hinged. Includes fixed half-depth shelf. 24.88"H cabinet box, 34.5"H standard total height, 32.00"H ADA height.

SKU
ELEM OBPT1802-LH-LH
ELEM OBPT1802-LH-RH
ELEM OBPT1802-RH-RH
ELEM OBPT1802-RH-LH
ELEM OBPT2402-LH-LH
ELEM OBPT2402-LH-RH
ELEM OBPT2402-RH-RH
ELEM OBPT2402-RH-LH

Elements - Refrigerator Bases



ELEM OBR2401

Return to Table of Contents

Product Description

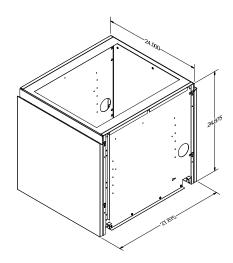
ELEM OBR2401: ELEMENTS - 24"W Base, 27.88"D consisting of front, cabinet box, and included back panel. Refrigerator Cabinet, 1 Full-Height Door. 24.88"H cabinet box, 34.5"H standard total height, 32.00"H ADA height.

SKU

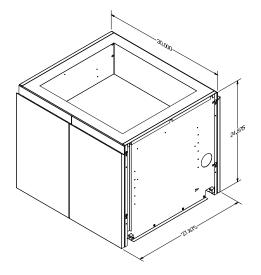
ELEM OBR2401-LH

ELEM OBR2401-RH

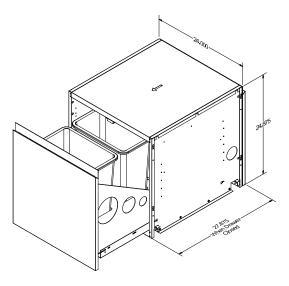
Elements - Sink Bases & Trash Bases



ELEM OBS2401







Return to Table of Contents

Product Description

ELEM OBS: ELEMENTS - Sink Base, 27.88"D consisting of front, cabinet box, and included back panel. 1 Full-Height Door. 24.88"H cabinet box, 34.5"H standard total height, 32.00"H ADA height.

SKU	
ELEM OBS1501-FHD-LH	
ELEM OBS1501-FHD-RH	
ELEM OBS1801-FHD-LH	
ELEM OBS1801-FHD-RH	
ELEM OBS2101-FHD-LH	
ELEM OBS2101-FHD-RH	
ELEM OBS2401-FHD-LH	
ELEM OBS2401-FHD-RH	

Product Description

ELEM OBS: ELEMENTS - Sink Base, 27.88"D consisting of front, cabinet box, and included back panel. 2 Full-Height Doors. 24.88"H cabinet box, 34.5"H standard total height, 32.00"H ADA height.

SKU

ELEM OBS3002-FHD

ELEM OBS3602-FHD

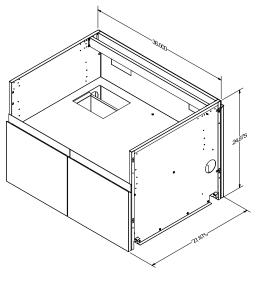
Product Description

ELEM OBT: ELEMENTS - 15"W Base, 27.88"D consisting of front, cabinet box, and included back panel. Trash Cabinet, 1 Full-Height Door attached to Trash Pull mechanism. 24.88"H cabinet box, 34.5"H standard total height, 32.00"H ADA height.

	SKU
ELEM OBT1500	
ELEM OBT1800	
ELEM OBT2100	
ELEM OBT2400	

ELEM OBT2400

Elements - Grill Cabinets

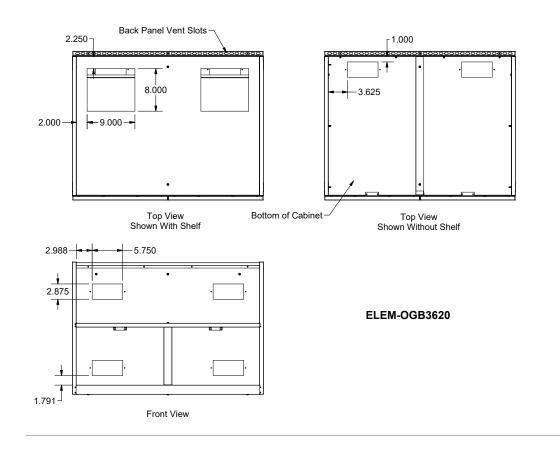


ELEM OGB3620

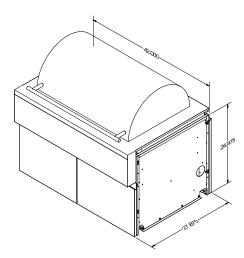
Return to Table of Contents

Pi	roduct Description	
ELEM OGB: ELEMENTS - Grill Base, 27.88"D consisting of front, cabinet box, and included back panel. 2 Drawers, 11.50" from top of cabinet to Grill Shelf. 24.88"H cabinet box, 34.5"H standard total height, 32.00"H ADA height.		
SKU		
ELEM OGB332	0	
ELEM OGB362	0	
ELEM OGB392	0	
ELEM OGB422	0	
ELEM OGB452	0	

ELEM OGB4820



Elements - Grill Cabinets: Caliber & Evo



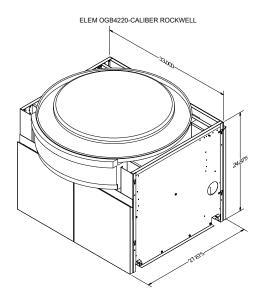
Return to Table of Contents

Product Description

ELEM OGB: ELEMENTS - 42"W Grill Base, 27.88"D consisting of front, cabinet box, and included back panel. 2 Drawers, *FOR 42"W CALIBER ROCKWELL GRILL ONLY* *this cabinet cannot be used on the end of a run, please call sales rep to discuss* 24.88"H cabinet box, 34.5"H standard total height, 32.00"H ADA height.

SKL

ELEM OGB4220-CALIBER ROCKWELL ELEM OGB4820-CALIBER ROCKWELL



ELEM OGB3320-EVO

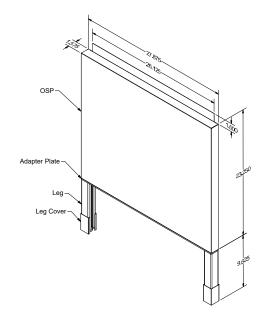
Product Description

ELEM OGB3320-EVO - 33"W Grill Base **FOR EVO GRILL ONLY**, 27.88"D consisting of front, cabinet box, and included back panel. 2 Drawers, 11.50" from top of cabinet to Grill Shelf. 24.88"H cabinet box, 34.5"H standard total height, 32.00"H ADA height. ***Countertop height MUST be 1.25"/3 cm+!***

SKU

ELEM OGB3320-EVO

Elements - Side Panels



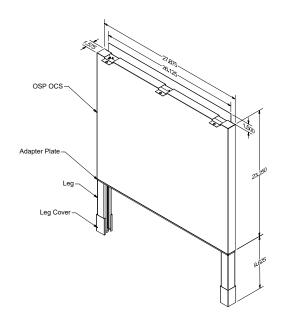
Return to Table of Contents

Product Description

ELEM OSP: installs on Elements OBF, OBM, OGB, OBT, OBS, and OBR cabinets*, includes set of 2 legs and adapter plate, 3" leg covers included to cover glides if desired, **legs/leg covers will be same color as cabinet fronts unless otherwise specified**. Interchangeable on either end of run.

SKU

ELEM OSP L-R



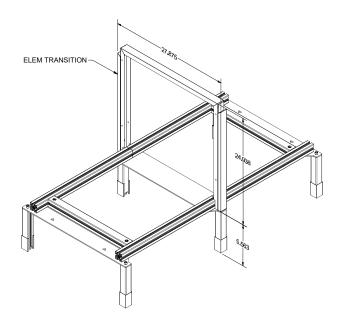
Product Description

ELEM OSP OCS: installs on Elements OBF, OBM, OGB, OBT, OBS, and OBR cabinets WITH CUTOUTS FOR EXTRUSIONS. Includes set of 2 legs and adapter plate, 3" leg covers included to cover glides if desired, **legs/leg covers will be same color as cabinet fronts unless otherwise specified**. Interchangeable on either end of run.

SKI

ELEM OSP L-R OCS

Elements - Transition & OCS Countertop Support



Return to Table of Contents

Product Description

ELEM TRANSITION: 1.575" Thick with matching reveal, includes 2 legs and adapter plate, used for connecting two runs of Elements cabinets (Segments of cabinet runs cannot exceed 66"W without a Transition or ELEM OSP, any combination of Non-Appliance cabinets can be used to add up to 66"W), Countertop support spacers are cut 1.5" longer than size listed to fit inside adjacent supports by .75".*legs/leg covers will be same color as cabinets unless otherwise specified*, 3" leg covers included to cover glides if desired

SP

ELEM TRANSITION

Note: see regular OCS specs for additional part details.

Product Description

ELEM OCS: Brace kit to support countertop over a 30" span. Countertop support spacers are cut 1.5" longer than size listed to fit inside adjacent supports by .75". Consists of 3 aluminum extrusions to provide considerable support.

Note: span extrusions are very durable. Danver does not warranty the spans to keep counter tops from cracking if mistreated during use. The fabricator/installer must determine if there are any stability issues across a span.

	SKU
ELEM OCS30	
ELEM OCS33	
ELEM OCS36	
ELEM OCS39	
ELEM OCS42	
ELEM OCS45	
ELEM OCS48	



1 Grand Street, Wallingford, CT 06492 Danver.com • BrownJordanOutdoorKitchens.com • Trex-OutdoorKitchens.com